2015

Census of Fatal Occupational Injuries and Illnesses Charts – Private Industry

NEVADA DEPARTMENT OF BUSINESS AND INDUSTRY
Nevada Division of Industrial Relations



Bureau of Labor Statistics Unit

1301 Green Valley Parkway, Suite 200 Henderson, Nevada 89074

Telephone: (702) 486-9187 * Toll Free: (866) 931-1215 * Facsimile: (702) 486-9175

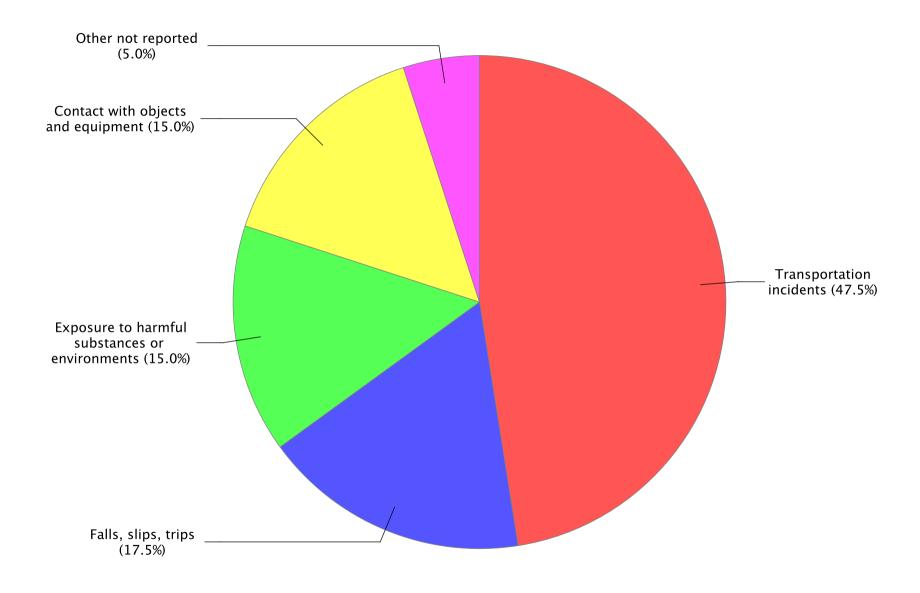


TABLE OF CONTENTS

2015 CFOI CHARTS – PRIVATE INDUSTRY

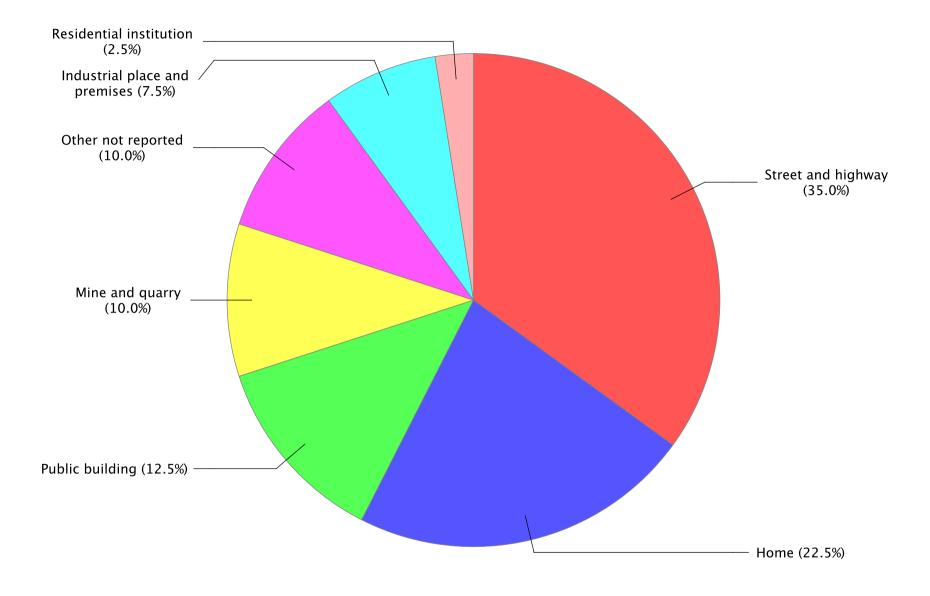
Workplace fatal injuries by event or exposure, private industry, Nevada	. 3
Fatal work injuries by location, private industry, Nevada	. 4
Occupations with the largest number of worker fatal injuries, private industry, Nevada	. 5
Fatal occupational injuries in the mining industry, private industry, Nevada	. 6
Occupations in the construction industry with the highest number of fatal injuries, private industry, Nevada	. 7
Fatal work injuries in selected industries, private industry, Nevada	8

Workplace fatal injuries by event or exposure, private industry, Nevada, 2015 (40 total fatal injuries)

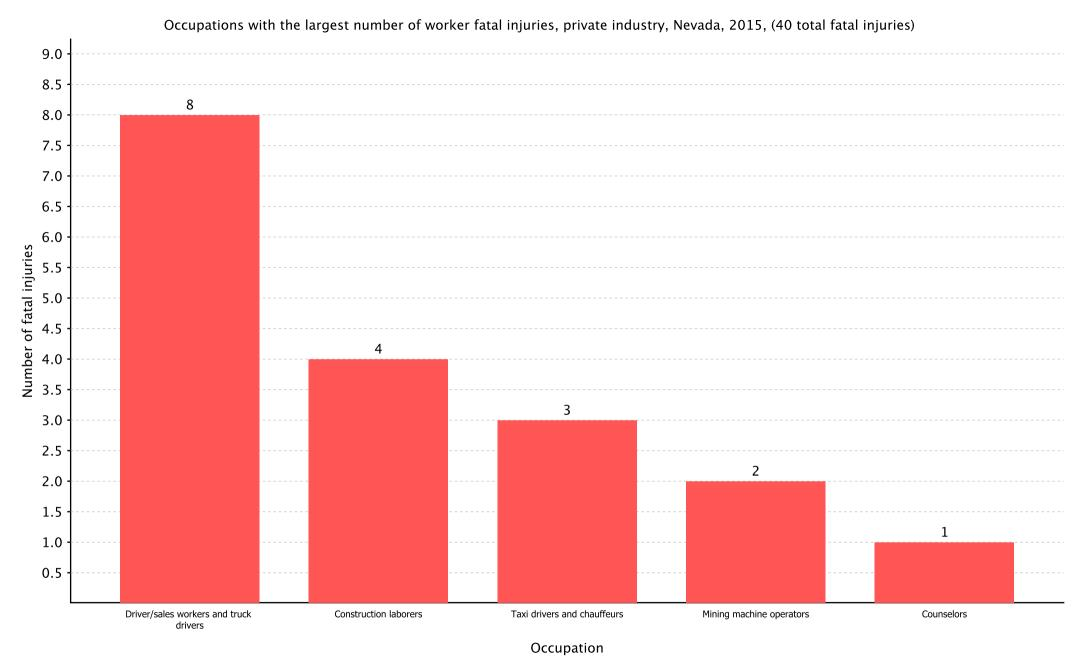


[SOURCE: U.S. Bureau of Labor Statistics, U.S. Department of Labor, 2016]

Fatal work injuries by location, private industry, Nevada, 2015 (40 total fatal injuries)

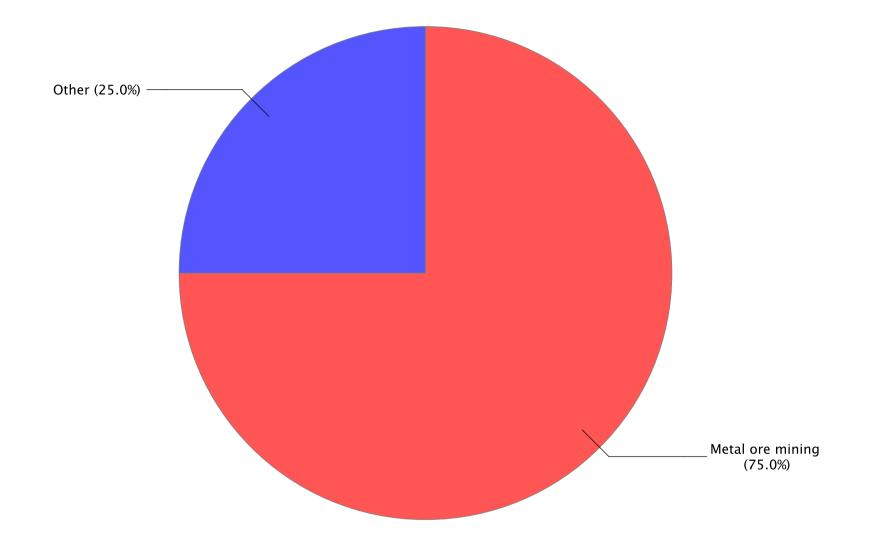


[SOURCE: U.S. Bureau of Labor Statistics, U.S. Department of Labor, 2016]



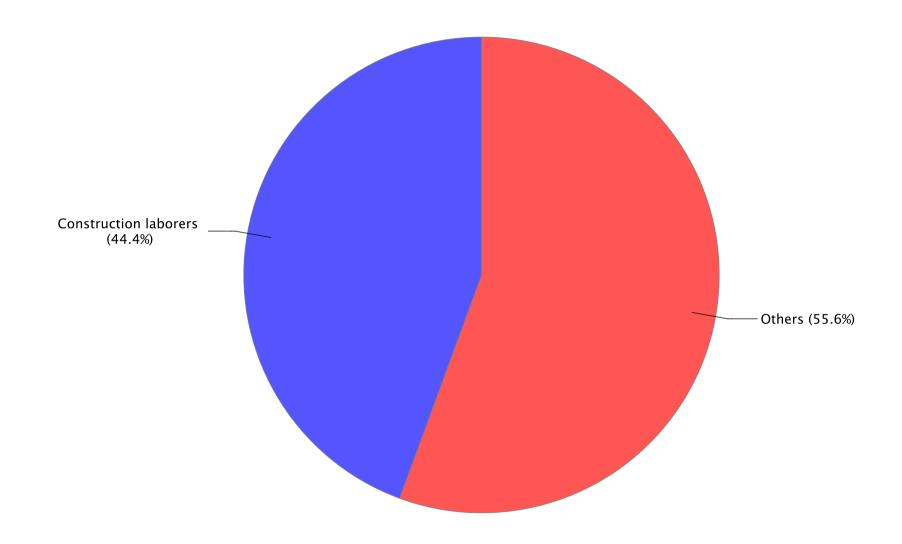
[SOURCE: U.S. Bureau of Labor Statistics, U.S. Department of Labor, 2016]

Fatal occupational injuries in the mining industry, private industry, Nevada, 2015 (4 total fatal injuries)



[SOURCE: U.S. Bureau of Labor Statistics, U.S. Department of Labor, 2016]

Occupations in the construction industry with the highest number of fatal injuries, private industry, Nevada, 2015 (9 total fatal injuries)



[SOURCE: U.S. Bureau of Labor Statistics, U.S. Department of Labor, 2016]

[SOURCE: U.S. Bureau of Labor Statistics, U.S. Department of Labor, 2016]

Industry