2016

Census of Fatal Occupational Injuries (CFOI) Charts – All Ownerships

NEVADA DEPARTMENT OF BUSINESS AND INDUSTRY
Nevada Division of Industrial Relations



Bureau of Labor Statistics Unit

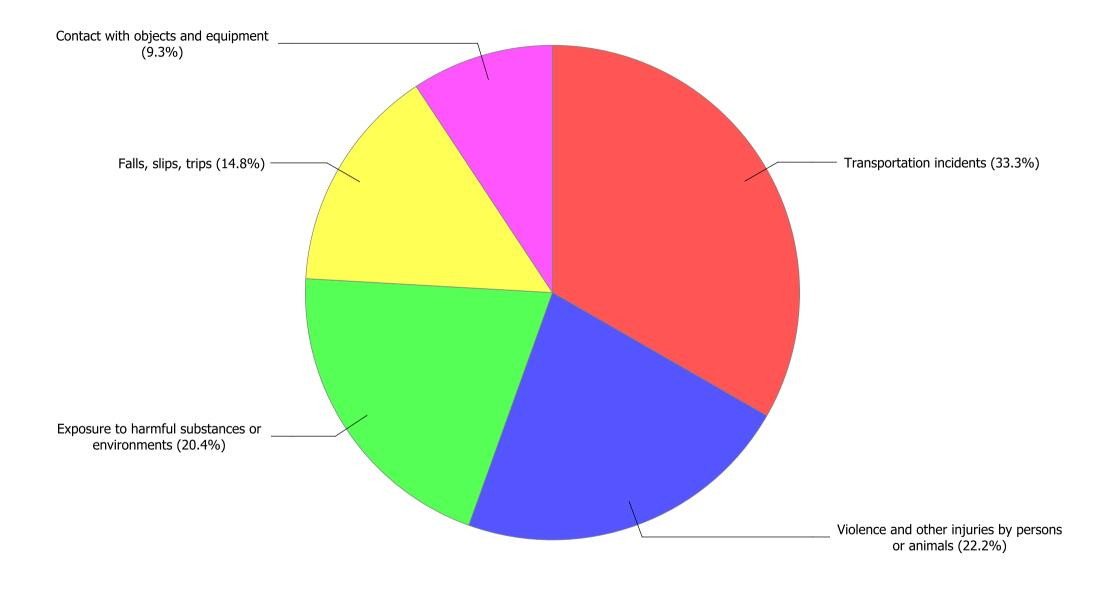
Telephone: (702) 486-9187 or (702) 486-9197 * Toll Free: (866) 931-1215 * Facsimile: (702) 486-9175



TABLE OF CONTENTS

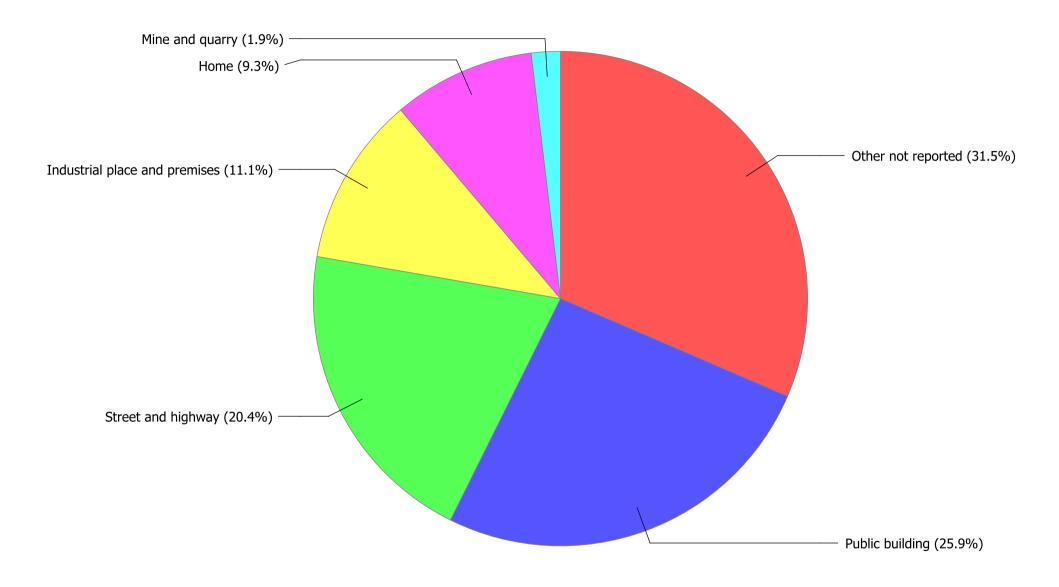
2016 CFOI CHARTS – ALL OWNERSHIPS

Workplace fatal injuries by event or exposure, all ownerships, Nevada, 2016 (54 total fatal injuries)	. 3
Fatal work injuries by location, all ownerships, Nevada, 2016 (54 total fatal injuries)	. 4
Occupations with the largest number of worker fatal injuries, all ownerships, Nevada, 2016 (54 total fatal injuries)	. 5
Fatal work injuries varied between men and women, all ownerships, Nevada, 2016 (50 men, 4 women)	. 6
Fatal work injuries in selected industries, all ownerships, Nevada, 2016 (54 total fatal injuries)	. 7

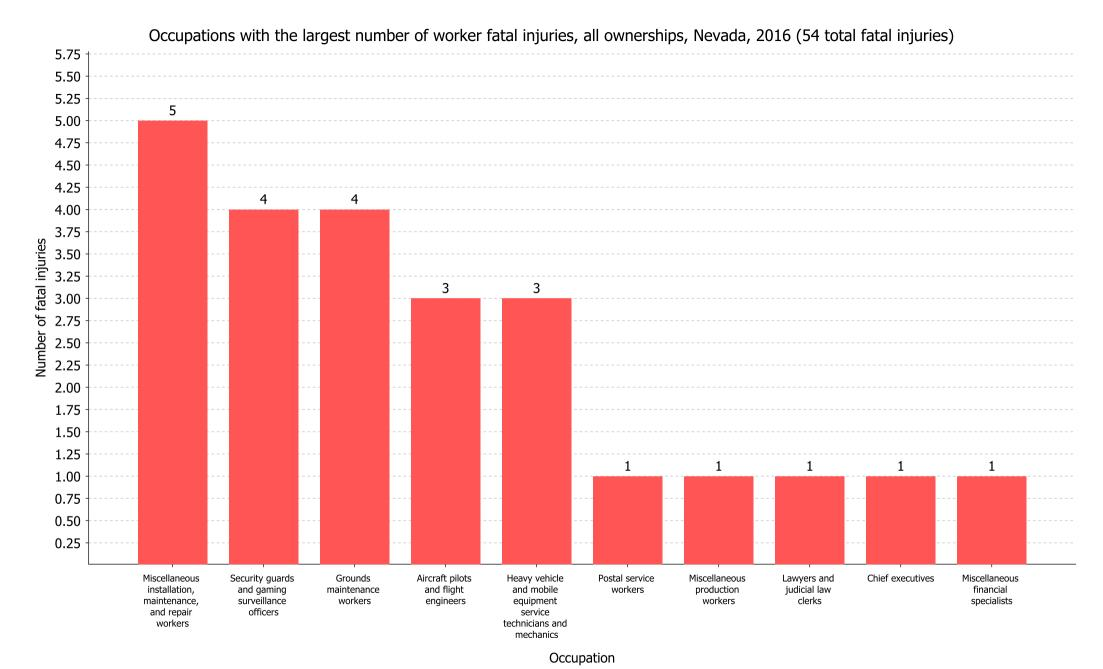


[SOURCE: U.S. Bureau of Labor Statistics, U.S. Department of Labor, 2017]

Fatal work injuries by location, all ownerships, Nevada, 2016 (54 total fatal injuries)

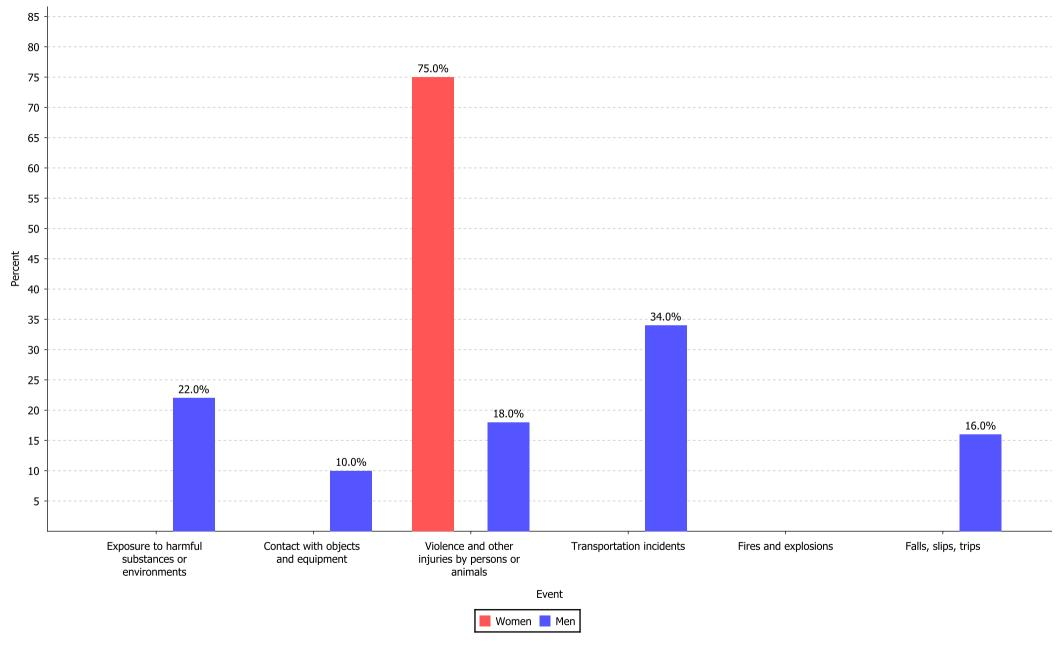


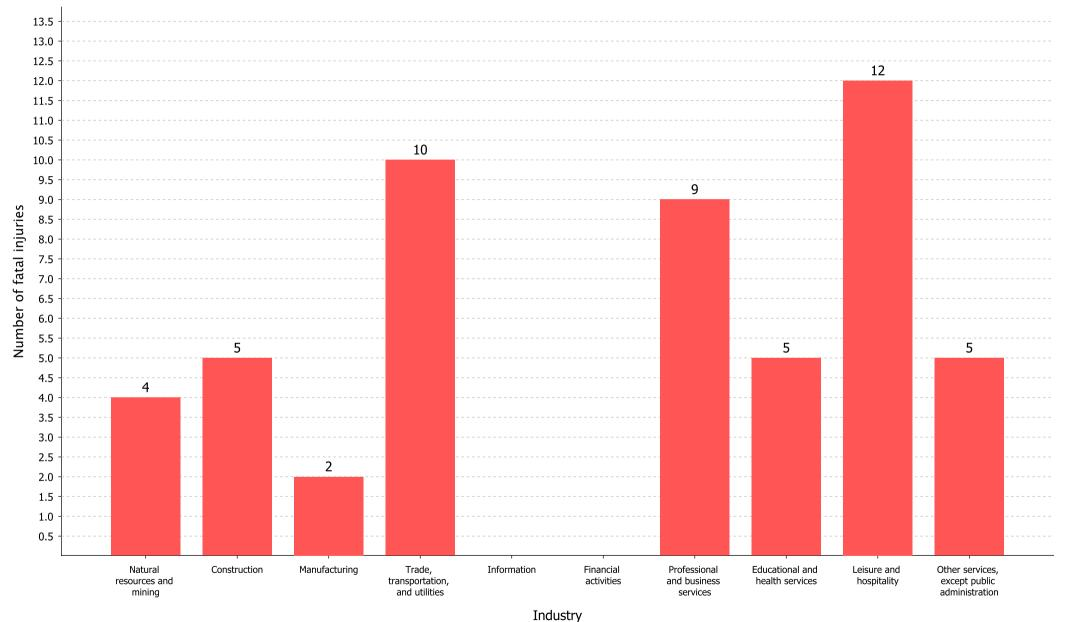
[SOURCE: U.S. Bureau of Labor Statistics, U.S. Department of Labor, 2017]



[SOURCE: U.S. Bureau of Labor Statistics, U.S. Department of Labor, 2017]

Fatal work injuries varied between men and women, all ownerships, Nevada, 2016 (50 men, 4 women) [SOURCE: U.S. Bureau of Labor Statistics, U.S. Department of Labor, 2017]





[SOURCE: U.S. Bureau of Labor Statistics, U.S. Department of Labor, 2017]